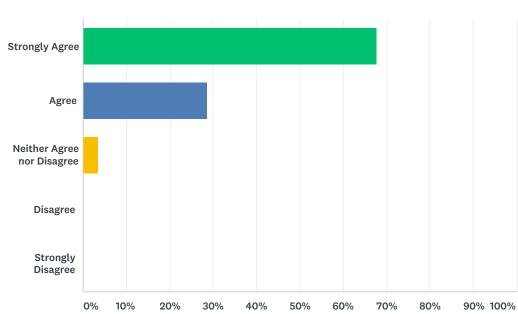
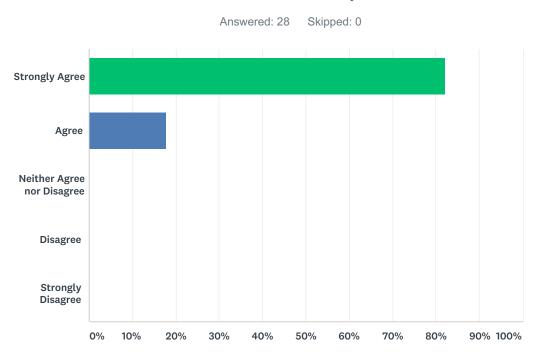
# Q1 I like my child's school.

Answered: 28 Skipped: 0



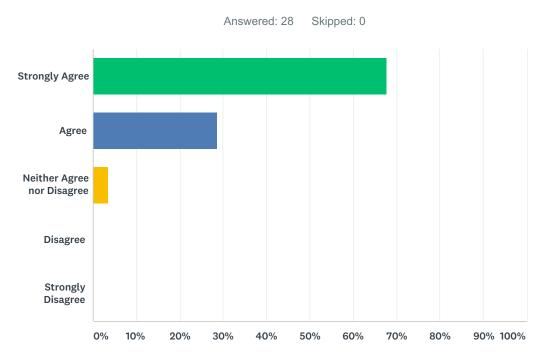
ANSWER CHOICES	RESPONSES	
Strongly Agree	67.86%	19
Agree	28.57%	8
Neither Agree nor Disagree	3.57%	1
Disagree	0.00%	0
Strongly Disagree	0.00%	0
TOTAL		28



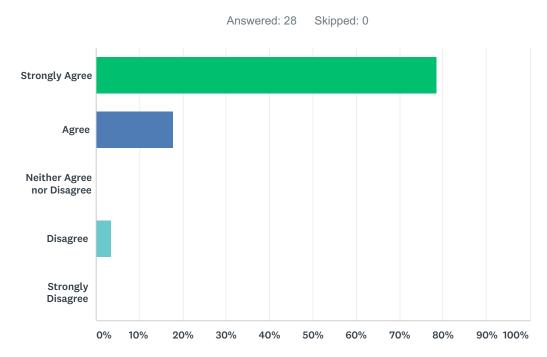
Q2 The adults at school want my child to succeed.
---------------------------------------------------

ANSWER CHOICES	RESPONSES	
Strongly Agree	82.14%	23
Agree	17.86%	5
Neither Agree nor Disagree	0.00%	0
Disagree	0.00%	0
Strongly Disagree	0.00%	0
TOTAL		28

# Q3 My child's school provides the academic and behavioral supports needed to be successful in school.

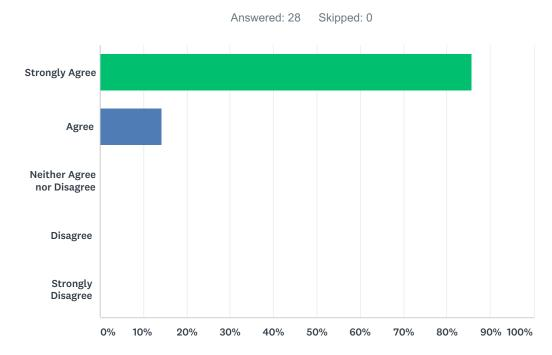


ANSWER CHOICES	RESPONSES
Strongly Agree	67.86% 19
Agree	28.57% 8
Neither Agree nor Disagree	3.57% 1
Disagree	0.00% 0
Strongly Disagree	0.00% 0
TOTAL	28



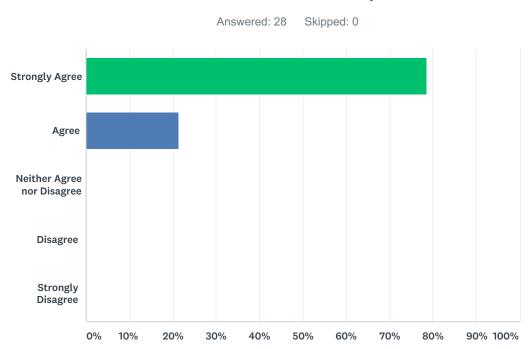
# Q4 My child's school has clear rules for behavior.

ANSWER CHOICES	RESPONSES	
Strongly Agree	78.57%	22
Agree	17.86%	5
Neither Agree nor Disagree	0.00%	0
Disagree	3.57%	1
Strongly Disagree	0.00%	0
TOTAL		28



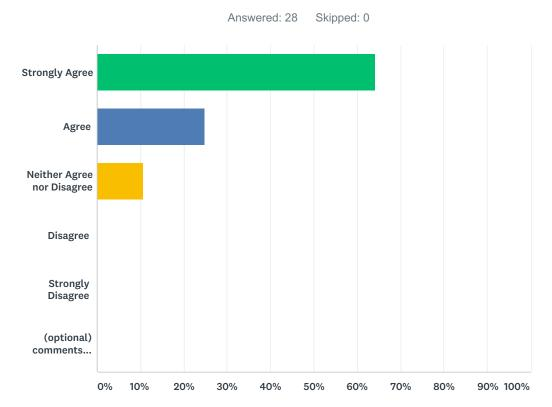
## Q5 School staff treat me with respect.

ANSWER CHOICES	RESPONSES	
Strongly Agree	85.71%	24
Agree	14.29%	4
Neither Agree nor Disagree	0.00%	0
Disagree	0.00%	0
Strongly Disagree	0.00%	0
TOTAL		28



ANSWER CHOICES	RESPONSES	
Strongly Agree	78.57%	22
Agree	21.43%	6
Neither Agree nor Disagree	0.00%	0
Disagree	0.00%	0
Strongly Disagree	0.00%	0
TOTAL		28

#### Q6 Good behavior is noticed at my child's school.

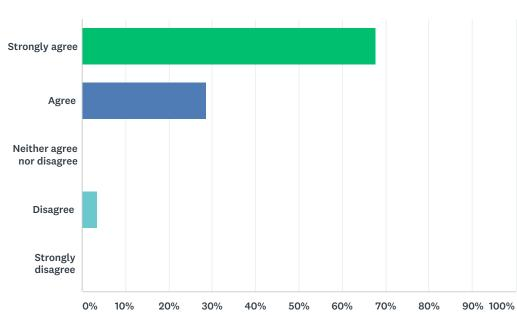


# Q7 My child gets along with other students.

ANSWER CHOICES	RESPONSES	
Strongly Agree	64.29%	18
Agree	25.00%	7
Neither Agree nor Disagree	10.71%	3
Disagree	0.00%	0
Strongly Disagree	0.00%	0
(optional) comments related to 8:	0.00%	0
TOTAL		28

# Q8 My child is safe at school.

Answered: 28 Skipped: 0



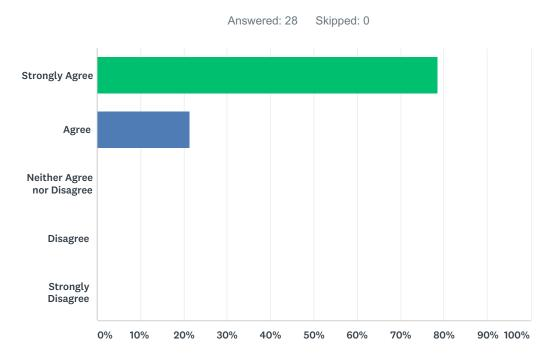
ANSWER CHOICES	RESPONSES	
Strongly agree	67.86%	19
Agree	28.57%	8
Neither agree nor disagree	0.00%	0
Disagree	3.57%	1
Strongly disagree	0.00%	0
TOTAL		28

#### Answered: 28 Skipped: 0 Strongly Agree Agree **Neither Agree** nor Disagree Disagree Strongly Disagree 0% 90% 100% 10% 20% 30% 40% 50% 60% 70% 80%

ANSWER CHOICES	RESPONSES	
Strongly Agree	53.57%	15
Agree	32.14%	9
Neither Agree nor Disagree	14.29%	4
Disagree	0.00%	0
Strongly Disagree	0.00%	0
TOTAL		28

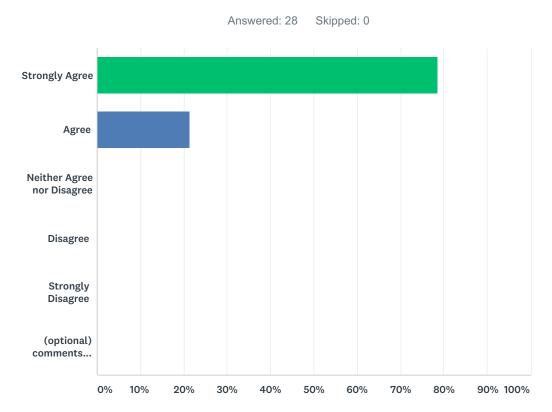
#### Q9 Students treat each other well at my child's school.

#### Q10 There is an adult at my child's school who will help me if I need it.



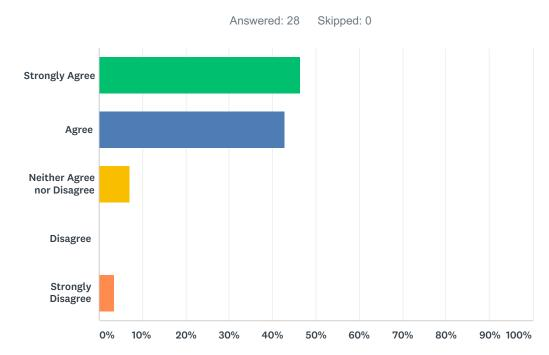
ANSWER CHOICES	RESPONSES	
Strongly Agree	78.57%	22
Agree	21.43%	6
Neither Agree nor Disagree	0.00%	0
Disagree	0.00%	0
Strongly Disagree	0.00%	0
TOTAL		28

### Q11 There is an adult at school who will help my child if they need it.



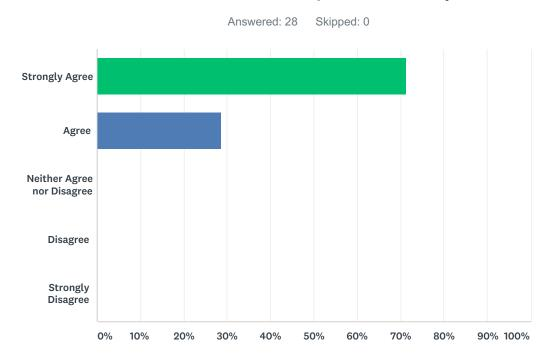
ANSWER CHOICES	RESPONSES	
Strongly Agree	78.57%	22
Agree	21.43%	6
Neither Agree nor Disagree	0.00%	0
Disagree	0.00%	0
Strongly Disagree	0.00%	0
(optional) comments related to 12:	0.00%	0
TOTAL		28

#### Q12 Students in my child's class behave so that teachers can teach.

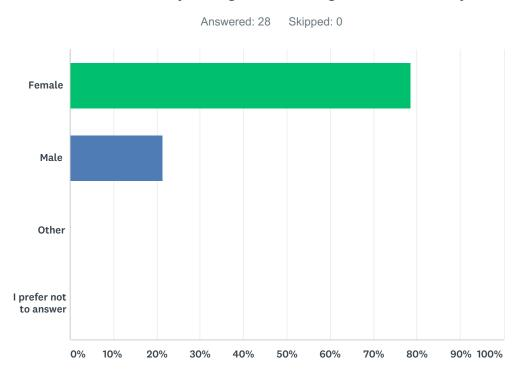


ANSWER CHOICES	RESPONSES	
Strongly Agree	46.43%	13
Agree	42.86%	12
Neither Agree nor Disagree	7.14%	2
Disagree	0.00%	0
Strongly Disagree	3.57%	1
TOTAL		28

### Q13 I feel like the teachers and I are partners in my child's education.

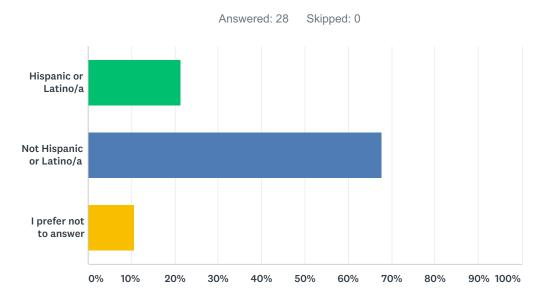


ANSWER CHOICES	RESPONSES	
Strongly Agree	71.43%	20
Agree	28.57%	8
Neither Agree nor Disagree	0.00%	0
Disagree	0.00%	0
Strongly Disagree	0.00%	0
TOTAL		28



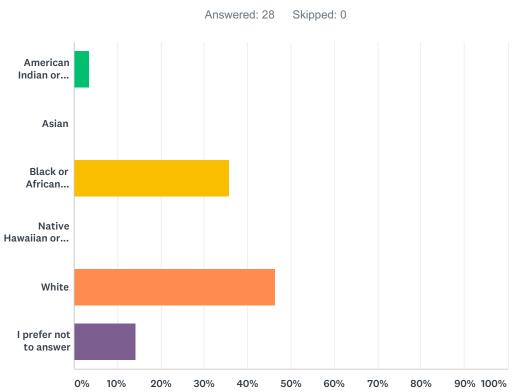
Q14 What is	your gender	or gender	identity?
-------------	-------------	-----------	-----------

ANSWER CHOICES	RESPONSES	
Female	78.57%	22
Male	21.43%	6
Other	0.00%	0
I prefer not to answer	0.00%	0
TOTAL		28



# Q15 What is your ethnicity?

ANSWER CHOICES	RESPONSES	
Hispanic or Latino/a	21.43%	6
Not Hispanic or Latino/a	67.86%	19
I prefer not to answer	10.71%	3
TOTAL		28



# Q16 What is your race? (mark all that apply)

ANSWER CHOICES	RESPONSES	
American Indian or Alaskan Native	3.57%	1
Asian	0.00%	0
Black or African American	35.71%	10
Native Hawaiian or Pacific Islander	0.00%	0
White	46.43%	13
I prefer not to answer	14.29%	4
Total Respondents: 28		

Q17 Beyond that, is there another ethnic group with which you identify?

Answered: 28 Skipped: 0

Q18 What school does your child attend? (If you have multiple children at different schools, please mark the school you are primarily responding about. You may complete the survey multiple times if you would like to represent your experiences at different schools. Thank you!)



RESPONSES

#### FAMILIES: Climate Survey - Fall 2018

Aldrich Intermediate	0.00%	0
Beloit Learning Academy	0.00%	0
Beloit Memorial High School	0.00%	0
Converse Elementary	0.00%	0
Cunningham Intermediate	0.00%	0
Even Start	0.00%	0
Fruzen Intermediate	0.00%	0
Gaston Elementary	0.00%	0
Hackett Elementary	100.00%	28
Kolak Education Center	0.00%	0
McNeel Intermediate	0.00%	0
Merrill Elementary	0.00%	0
Robinson Elementary	0.00%	0
Roy Chapman Andrews Academy	0.00%	0
Todd Elementary	0.00%	0
TOTAL		28